

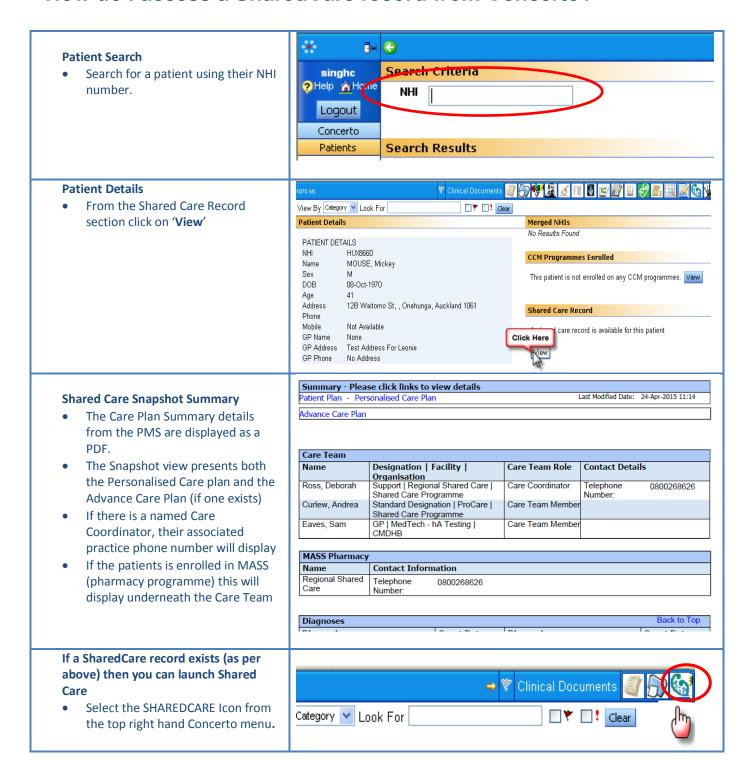
Shared Care User Manual ACP Hospital Users Only

Contents

How do I access a SharedCare record from Concerto?	. 2
How do I enrol a patient if there is NO SharedCare Record	. 3
How do I create and view an ACP	. 3



How do I access a SharedCare record from Concerto?

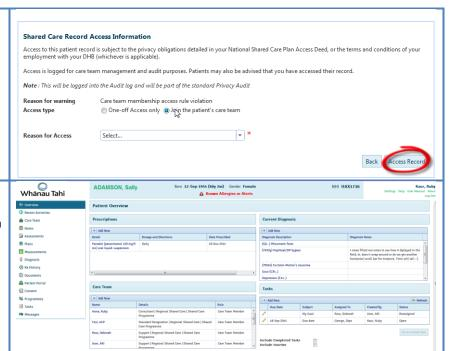




Security Challenge Screen

- The Shared Care program is launched in Context.
- Select 'Join Care Team' or 'One-off access'
- Click Access Record

Shared Care Program

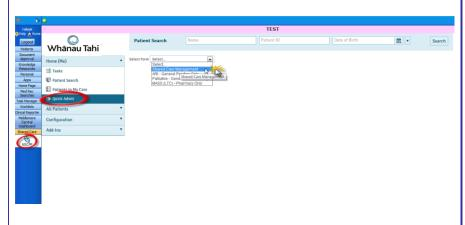


The Patient Overview Screen is then displayed in WTCC.

How do I enrol a patient if there is NO SharedCare Record

Quick Admit

- A Patient may be enrolled in Shared Care by Secondary Care Providers using the Quick Admit function from the Icon on the **LEFT** Concerto menu
- Select "Shared Care Management" from Select Form.
- Complete the mandatory Patient fields marked with a *red asterisk



How do I create and view an ACP

From the Patient Overview screen Click 'Create' on Advance Care Plan from the Workflow menu.

